
# The Ultimate Guide: Installing the Electrical System for Your Cobra Inspired Sports Car

Are you an automobile enthusiast looking to embark on an exciting DIY project? Building your own sports car can be a thrilling adventure, and if you're a fan of the iconic Cobra, then you're in for a treat. In this comprehensive assembly manual, we will be focusing on one crucial aspect - the installation of the electrical system in your Cobra inspired sports car. Strap in as we dive into the details and provide you with step-by-step instructions to ensure a successful and smooth installation. So, let's get started!

#### **Understanding the Electrical System**

Before we jump into the installation process, it's essential to have a good understanding of the electrical system in your Cobra inspired sports car. The electrical system consists of various components that work together to power and control various functions of your vehicle.

The main components of the electrical system include the battery, alternator, starter motor, ignition switch, fuse box, wiring harness, relays, switches, and various other electrical devices such as lights, indicators, wipers, and audio systems.



#### The Cobra Inspired Sports Car Assembly Manual Series Book 5 - Electrical System Installation

by Gary Brizendine(Kindle Edition)

****	4.1 out of 5
Language	: English
File size	: 6898 KB
Text-to-Speech	: Enabled
Enhanced types	etting: Enabled

Print length: 239 pagesLending: EnabledScreen Reader: Supported



It is crucial to ensure that all the components are installed correctly, as any mistakes or faults in the electrical system can lead to safety hazards or vehicle malfunctions.

#### **Gearing Up for Installation**

Before you commence the electrical system installation, make sure you have all the necessary tools and materials at hand. This will help streamline the process and make your job easier. Some of the essential tools and materials include a multimeter, wire crimper, wire stripper, electrical tape, soldering iron, connectors, fuses, and various gauges of wires.

Additionally, familiarize yourself with the wiring diagram provided in the assembly manual. This diagram will serve as your guide throughout the installation, indicating the color-coded wires and their connections.

#### **Step-by-Step Installation Process**

- Mounting the Battery: Begin by mounting the battery securely in the designated position in the engine bay. Connect the positive terminal (red) of the battery to the starter motor and the alternator, and the negative terminal (black) to the chassis.
- 2. **Routing the Wiring Harness:** Carefully route the wiring harness along the frame of the car, following the specified path mentioned in the assembly

manual. Ensure that the harness is securely fastened, avoiding any areas that can cause potential damage or interference.

- Connecting the Ground Wires: Ground wires are vital for proper functioning and safety. Connect the ground wires from various components (lights, audio systems, indicators) to a common ground point, usually the chassis.
- 4. **Connecting the Engine Wiring:** Follow the wiring diagram to connect the engine wiring appropriately. This includes connections for the ignition, fuel pump, sensors, and other engine-related components.
- 5. Installing Fuses and Relays: Mount the fuse box in a convenient location and connect it to the battery's positive terminal. Install the appropriate fuses and relays as per the wiring diagram to protect the electrical system from damage due to electrical faults.
- Connecting Switches and Devices: Install the switches for various functions such as lights, indicators, wipers, etc. Connect these switches to the respective components through the wiring harness, ensuring proper functionality.
- 7. Testing the Electrical System: Once all the connections are made, it's essential to test the electrical system thoroughly. Use a multimeter to check for proper voltage levels, inspect all connections for any loose wires, and verify the functionality of all electrical devices.


#### Seeking Professional Help

While the installation process may seem achievable, it's crucial to acknowledge that working with the electrical system requires technical expertise. If you feel overwhelmed or lack the necessary skills, it is recommended to seek professional help. They can ensure that the installation is done correctly, minimizing any potential risks or faults.

#### Get Ready to Hit the Road!

With the electrical system successfully installed, you're one significant step closer to completing your Cobra inspired sports car. Take some time to admire your hard work and celebrate this milestone. However, do remember that this article provides a general overview, and you should always refer to the assembly manual specific to your sports car for accurate instructions.

Now, buckle up and get ready to feel the adrenaline rush as you hit the road in your very own Cobra-inspired sports car, expertly assembled by you!



#### The Cobra Inspired Sports Car Assembly Manual Series Book 5 - Electrical System Installation

by Gary Brizendine(Kindle Edition)


★★★★ ★ 4.1 0	out of 5	
Language	: English	
File size	: 6898 KB	
Text-to-Speech	: Enabled	
Enhanced typesetting	: Enabled	
Print length	: 239 pages	
Lending	: Enabled	
Screen Reader	: Supported	



The Cobra Inspired Sports Car Assembly Manual Series Book 5 - Electrical System Installation


There is no reason for the installation of the electrical system in your Cobra inspired sports car to be a feared task. You can do it and you can do it well! Book

3 – Electrical System Installation starts with a focus on the basic automotive electrical system fundamentals. The discussion covers volt-ohm meters, electrical system wire types, connectors, fuses and circuit breakers plus the importance of ground wires for fiberglass bodied cars. The installation of the fuse panel, dash gauges and switches plus the thoughtful routing of all of the wiring harness sections are all detailed. A methodical, step by step, circuit by circuit approach will result in a trouble free installation. The descriptive text and excellent photos presented in each of these manuals outline a realistic approach to the assembly process. The manuals in the Cobra Inspired Sports Car Assembly Manual Series are a refreshing supplement to the handbooks provided with most of the Cobra inspired sports car kits offering numerous color photos and straight forward descriptions of each process. The six books in this Series will be of interest to anyone that enjoys sports cars or motor sports in general.



### Kathy Santo Dog Sense Kathy Santo -Unlocking the secrets of dog behavior

Are you a dog lover who wants to better understand your furry friend's behavior? Look no further! Kathy Santo, a highly respected dog trainer and...



## 10 Presidents Who Were Killed In Office -Shocking Truth Revealed!

Throughout history, the role of a president has been filled with power, ambition, and danger. While they carry the weight of the nation on their shoulders, presidents also...



# Unveiling a World of Magic: Beautifully Illustrated Bedtime Stories for Beginner Readers with Fantasy Animals and Rhyming

Bedtime stories have always held a sense of wonder and magic for young children. They transport them to far-off lands, introducing them to captivating...

### The Blind Parables: An Anthology Of Poems



For centuries, poetry has been a medium for expressing emotions, thoughts, and experiences. It transcends the boundaries of language and connects with people...







## **Rival Conceptions Of Freedom In Modern Iran**

The Struggle for Freedom in Iran Iran, a country with a rich history and culture, has experienced various political, social, and cultural changes...



# Advances In Their Chemistry And Biological Aspects

In recent years, significant advances have been made in understanding the chemistry and biological aspects of a certain species. Scientists and...



# Getting Into Mini Reefs For The Marine Aquarium

Are you interested in enhancing the beauty of your marine aquarium with mesmerizing minireefs? Mini reefs are a fantastic addition to any aquarium setup, offering a...



# Exploring the Intriguing Connection Between History, Religion, and the Chinese Martial Arts

When one thinks of Chinese martial arts, popular images of intense training, powerful strikes, and legendary fighters often come to mind. However, beneath the...