Master the Art of Crochet: Learn to Create Beautiful Granny Squares and Flower Motifs!


Have you ever been mesmerized by the intricate designs and vibrant colors of crocheted granny squares and flower motifs? If so, you're not alone! Crocheting these beautiful creations can be a delightful and soothing experience, while also allowing you to showcase your creativity and talent. Whether you're a beginner or an experienced crafter, learning to crochet granny squares and flower motifs is a fantastic skill to have in your repertoire. In this article, we'll guide you through the process of mastering this timeless art form.

The Timeless Appeal: Why Crochet Granny Squares and Flower Motifs are Worth Learning

Granny squares and flower motifs have been around for decades, charming and captivating people with their intricate designs. Many people are drawn to their nostalgic and homey feel, as they evoke memories of cozy blankets, handmade gifts, and heirlooms passed down through generations. These crocheted beauties are not only versatile in their uses, but they also provide a canvas for your imagination to run wild!

Moreover, crocheting granny squares and flower motifs can be incredibly rewarding. The process of selecting yarn colors, hook sizes, and patterns allows you to unleash your artistic side and create something that is uniquely yours. Imagine the joy of completing your first granny square or flower motif and witnessing the transformation of a simple piece of yarn into a stunning work of art!

Learn to Crochet Granny Squares and Flower Motifs: 26 projects to get you started



by Nicki Trench(Kindle Edition)

★★★★★ 4.6 out of 5
Language : English
File size : 8104 KB
Text-to-Speech : Enabled
Enhanced typesetting: Enabled
Print length : 247 pages
Screen Reader : Supported



Getting Started: Essential Tools and Materials

Before diving into the world of crocheting granny squares and flower motifs, it's important to gather the necessary tools and materials. Here's a list of essential items you'll need:

- Crochet hooks of various sizes (3.5mm, 4mm, and 5mm are good options to start with)
- Yarn in different colors and textures (choose a soft, medium weight yarn for beginners)
- Tapestry needles for weaving in loose ends
- Scissors
- A stitch marker
- A crochet pattern or tutorial to follow

Once you have these supplies ready, it's time to dive into the delightful world of crocheting!

Mastering the Basics: How to Crochet Granny Squares

The granny square is a staple in crochet, and learning how to create it is an essential skill. Here's a step-by-step guide to get you started:

- 1. Make a slip knot by creating a loop with the yarn and pulling the tail through the loop. Slide the loop onto your crochet hook.
- 2. Create a chain of four stitches using the hook.
- 3. Join the chain into a loop by inserting the hook into the first chain stitch and slip stitching.
- 4. Chain three stitches, which will act as the first double crochet stitch.
- 5. Create two double crochet stitches into the center of the loop.
- 6. Chain two stitches, and then create three double crochet stitches into the center of the loop.
- 7. Repeat the previous step three more times to create a total of four clusters of three double crochet stitches.
- 8. Chain two stitches, and then slip stitch into the top of the beginning chain three. Fasten off the yarn.

Congratulations! You've just created your first granny square! Repeat these steps to create more squares and experiment with color combinations to add your personal touch.

Exploring Creativity: Crafting Flower Motifs with Crochet

Flower motifs are another enchanting crochet project that offers endless possibilities for design and decoration. Here's a simple pattern to get you started in creating your own charming floral pieces:

1. Start by making a slip knot and creating a chain of five stitches.

- 2. Join the chain into a loop by inserting the hook into the first chain stitch and slip stitching.
- 3. Chain three stitches, which will act as the first double crochet stitch.
- 4. Create two double crochet stitches into the center of the loop.
- 5. Chain two stitches, and then create three double crochet stitches into the center of the loop.
- 6. Repeat steps 4 and 5 four more times to create a total of five petals.
- 7. Slip stitch into the first chain three to join the last petal to the beginning of the motif.
- 8. Fasten off the yarn and weave in loose ends.

With this basic flower motif pattern, you can create countless variations by altering the number of petals, the color combinations, and the size of the motif. Let your creativity bloom!

Expand Your Skills: Taking Your Granny Squares and Flower Motifs to the Next Level

Once you have mastered the basics of crocheting granny squares and flower motifs, the possibilities are limitless. You can create larger projects by joining multiple granny squares, such as blankets, scarves, and even clothing items. Add embellishments to your flower motifs with beads, buttons, or embroidery to make them truly unique creations.

Furthermore, you can explore more advanced techniques such as crocheting in the round, shaping motifs, and experimenting with intricate stitch patterns. As you continue to practice and challenge yourself, you'll witness your skills and confidence growing, enabling you to undertake more complex and stunning projects.

Join the Enchanting World of Crochet Today!

Crocheting granny squares and flower motifs is a beautiful and timeless craft that allows you to express your creativity and create stunning works of art. Whether you're looking for a relaxing hobby or a way to bring joy to others through your handmade creations, learning to crochet is an excellent choice.

So, gather your supplies, follow the steps outlined in this article, and let your crochet journey begin. With patience, persistence, and a dash of imagination, you'll soon find yourself immersed in the enchanting world of crochet, surrounded by a myriad of granny squares and flower motifs that proudly showcase your newfound skills.



Learn to Crochet Granny Squares and Flower Motifs: 26 projects to get you started

by Nicki Trench(Kindle Edition)


★★★★★ 4.6 out of 5
Language : English
File size : 8104 KB
Text-to-Speech : Enabled
Enhanced typesetting: Enabled
Print length : 247 pages
Screen Reader : Supported



Granny squares are the perfect crochet project for beginners. They are easy to learn and quick to complete.


With full instructions for all the techniques you will need at the start, followed by 25 lovely patterns to put your newly-learned skills to use, Learn to Crochet Granny Squares and Flower Motifs is the perfect book for beginners, and near-beginners who want to expand their repertoire.

The repetition of stitches and patterns within granny squares is perfect for mastering the basics, and the squares can then be made up into all sorts of useful and beautiful things, from scarves and blankets to bags and cushion covers. Once you've got the hang of squares, branch out into hexagons and triangles, and then into flower motifs – the combinations of shape, colour and pattern are almost endless. Best of all, you can use up all sorts of yarn from your stash as you practise until your squares are perfect.



Kathy Santo Dog Sense Kathy Santo - Unlocking the secrets of dog behavior

Are you a dog lover who wants to better understand your furry friend's behavior? Look no further! Kathy Santo, a highly respected dog trainer and...



10 Presidents Who Were Killed In Office - Shocking Truth Revealed!

Throughout history, the role of a president has been filled with power, ambition, and danger. While they carry the weight of the nation on their shoulders, presidents also...




Unveiling a World of Magic: Beautifully Illustrated Bedtime Stories for Beginner Readers with Fantasy Animals and Rhyming

Bedtime stories have always held a sense of wonder and magic for young children. They transport them to far-off lands, introducing them to captivating...




The Blind Parables: An Anthology Of Poems

For centuries, poetry has been a medium for expressing emotions, thoughts, and experiences. It transcends the boundaries of language and connects with people...



Rival Conceptions Of Freedom In Modern Iran

The Struggle for Freedom in Iran Iran, a country with a rich history and culture, has experienced various political, social, and cultural changes...



Advances In Their Chemistry And Biological Aspects

In recent years, significant advances have been made in understanding the chemistry and biological aspects of a certain species. Scientists and...



Getting Into Mini Reefs For The Marine Aquarium

Are you interested in enhancing the beauty of your marine aquarium with mesmerizing minireefs? Mini reefs are a fantastic addition to any aquarium setup, offering a...



Exploring the Intriguing Connection Between History, Religion, and the Chinese Martial Arts

When one thinks of Chinese martial arts, popular images of intense training, powerful strikes, and legendary fighters often come to mind. However, beneath the...